

Installation Guidelines for:-

Ladder Bracket - Wall Mount /Roof Mount



Wall Mount (Code 766367)

Roof Mount (Code 766368)

Disclaimer

Installation of Safety Products

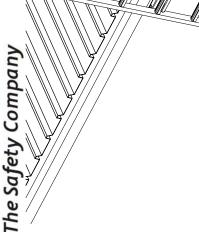
- The Manufacturer/Distributor cannot be held responsible for any product that is not installed correctly. Persons installing these Products must be approved installers. All persons installing Height Safety Products must know the 'Working At Heights' Regulations, have had Height Safety Training & be competent in all the relevant Australian Standards applicable to the work you are doing. Any installation diagrams are the manufacturers recommended methods and must be adhered to. The manufacturer/Distributor cannot be held responsible for incorrect installation documentation or procedures. The Distributor will endeavor to help and give guidance where necessary but cannot be held responsible for any 'mis-interpretations' or 'incorrect' advice. The Manufacturer/Distributor cannot warrant the structure to which the product is connected to. Assessment must be made by a qualified structural Engineer, unless it is clear to a competent person that it is structurally adequate. E&OE applies to all documentation.
- If you are uncertain and need help CALL:-

Tel: (AUS) 1300 728 672 (NZ) 0800 441 335



DOC 829E

The Safety Company



COMPONENTS:

(1) LD402 - Fi
(2) 1166 - N

Fixed Ladder Support Bracket - Wall Mount (Code 766367) Installation Details

© COPYRIG drg130

Fixed Ladder Support Bracket - Wall Mount (Code 766367)

© COPYRIGHT drg130

DOC 767B

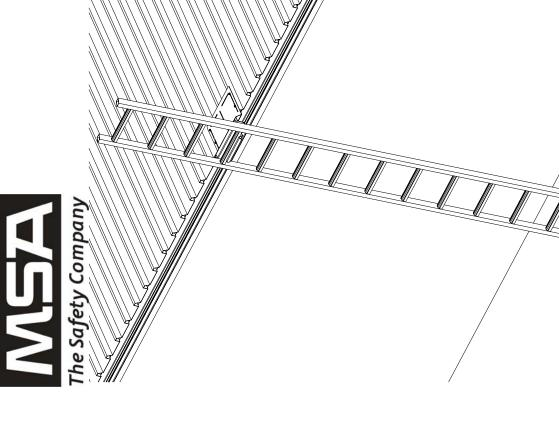
The Safety Company

14-10x75mm HEX Type 17 Screw with Rubber Washer15-15x25mm TEK Screw with Rubber Washer

- Fixed Ladder Support Bracket

(1) LD402 (2) 1152 (3) 1155

COMPONENTS:

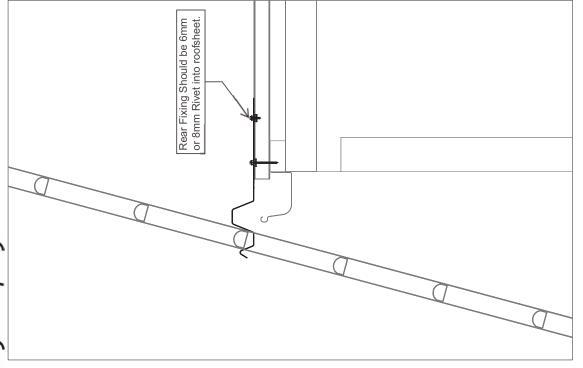




© COPYRIGHT drg12

Fixed Ladder Support Bracket (Code 766368)

© COPYRIGHT drg12



Wall Mount Ladder bracket (Code 766367)

Roof Mount Ladder Bracket (Code 766368)